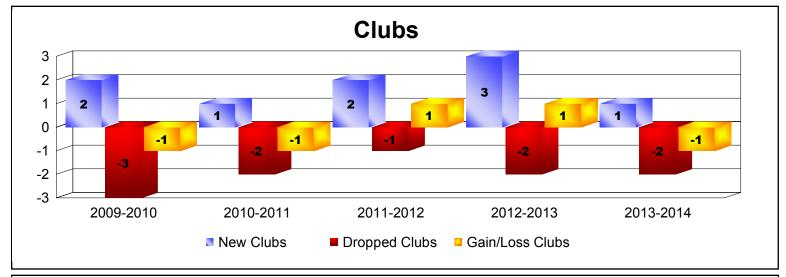
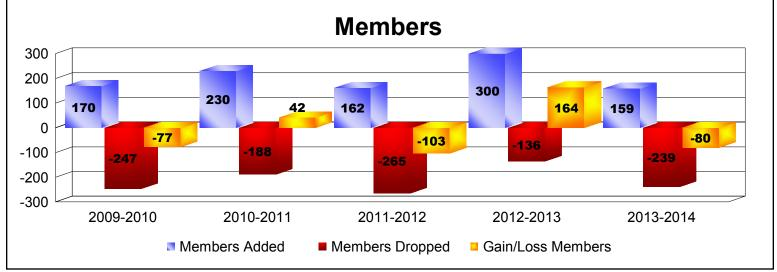
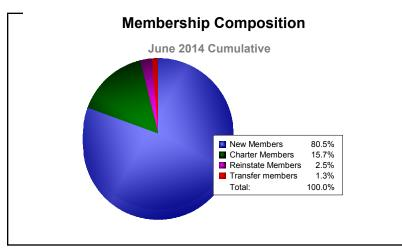
District 310 A2

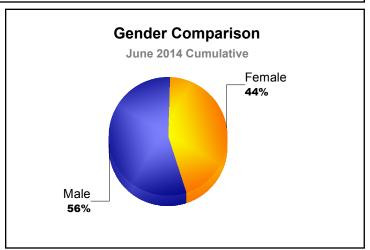
As of June 2014 Cumulative

Year	New Clubs	Dropped Clubs	Gain/ Loss Clubs	New Members	Charter Members	Reinstate Members	Transfer Members	Total Member Added	Total Members Dropped	Gain/ Loss Members
2009-2010	2	-3	-1	90	64	7	9	170	-247	-77
2010-2011	1	-2	-1	165	26	36	3	230	-188	42
2011-2012	2	-1	1	51	102	7	2	162	-265	-103
2012-2013	3	-2	1	219	72	7	2	300	-136	164
2013-2014	1	-2	-1	128	25	4	2	159	-239	-80
Average	2	-2	0	131	58	12	4	204	-215	-11









MBR0065 Page 1 of 1 9/2/2014 12:32:57PM